

#### **HOW TO ORDER DOORS**

#### **Step 1: Hanging Style**



#### **KNOCK DOWN**

- Hinges notched out & installed on both door & jambs
- Standard door handle hole cut
- Jambs <u>not</u>
  assembled around
  door comes in 3
  pieces
- Can be done to virtually any door we offer



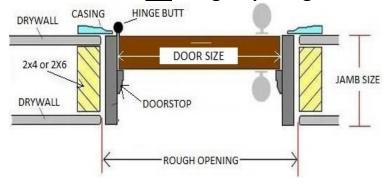
#### **BOXED**

- Hinges notched out & installed on both door & jambs
- Jambs assembled on door
- Can be done to hollow core doors only
- Can be done to single doors only (not double doors)

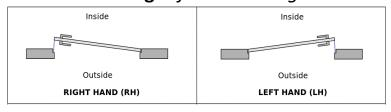
### **Step 2: Door Details**

We need to know:

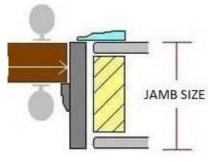
# • Door Size OR Rough Opening Size



## • Door Swing Left Hand or Right Hand



#### Jamb Size



#### Helpful Guide:

2X4 Framing with  $\frac{1}{2}$ " drywall = 4-5/8" 2X6 Framing with  $\frac{1}{2}$ " drywall = 6-5/8" Other jamb widths can be accommodated